

CODE NUMBER

3873206

DESCRIPTION

Vitreous China Wall-Mounted Ledgeback Lavatory.

DETAILS

- Centerset: Single
- Nominal Dimensions: 17 124/125" × 20" × 7 41/200" (457 × 508 × 183mm)

FEATURES

- White Vitreous China
- Wall mounted, ledgeback
- Rear overflow
- Single hole with left hand soap hole
- Carrier not included
- Mounting hardware included
- 20" x 181/4" (508 mm x 463 mm)

OPTIONAL CERAMIC SHROUD

- White vitreous china
- 7¾" x 10 ½" x 9¾" (197 mm x 267 mm x 248 mm)
- Mounting hardware included
- Must be specified separately Model SS-27, code 387678

DOWNLOADS

- Wall-Hung Ledgeback Lavatory with Optional Shroud Installation
- Additional Downloads



COMPLIANCES & CERTIFICATIONS





(ADA Compliant, cUPC Certified)

NOTES

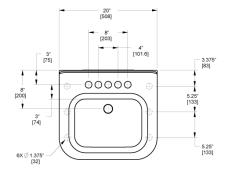
All information contained within this document subject to change without notice.

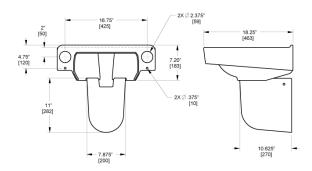
All vitreous china dimensions shown in these drawings are nominal and not to scale. Dimensions can vary within the tolerances established in the governing ASME A112.19.2/CSA B45.1standard. It is important to consider this when planning rough-in and plumbing layouts.

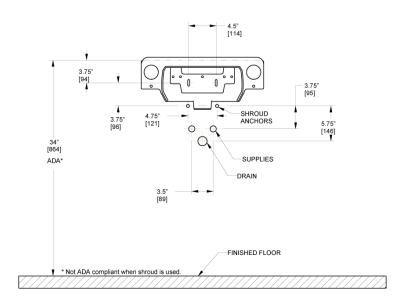
Lavatory does not meet ADA requirements when optional ceramic shroud is used.



ROUGH-IN







Phone: 800.982.5839 • Fax: 800.447.8329 • sloan.com